PICATINNY RAIL FIXTURE



Simple, Strong and Efficient.

STREAMLINED WORKFLOW, MAXIMUM OUTPUT

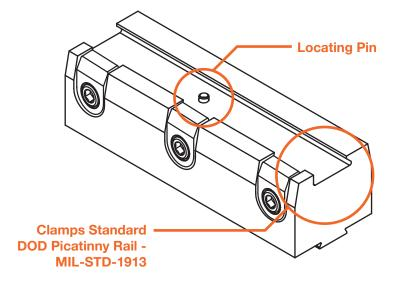
- **Step 1:** Prepare a picatinny rail on your first operation.
- Step 2: Seamlessly load the picatinny rail onto Raptor's Picatinny Fixture, utilizing our precision engineered locating pin.
- **Step 3:** Produce a final part with unobstructed access to all five sides of the workpiece.



UNMATCHED PERFORMANCE, GUARANTEED RESULTS

- ✓ Faster Part Changes: Our unique spring-loaded clamps, meticulously designed to meet DOD standards, make exchanging parts quicker than ever before.
- ✓ Reliable Repeatability: Achieve the accuracy and consistency necessary to meet your specifications.
- ✓ Rigidity Redefined: Experience unparalleled stability and rigidity
- ✓ Turbocharged Throughput: By machining the part in its entirety, you'll slash operation steps, saving time, resources, and boosting your overall throughput.






TECHNICAL SPECIFICATIONS

- Mounting options: Direct, zero-point, and dovetail
- Material options: 4140PHT steel and Stainless steel
- Size options: Two and three clamp models available








Min Workpiece Size (L x W x H)	5.00 x 1.75 x 0.5 inches
Max Workpiece Size (L x W x H)	12.00 x 4.00 x 4.00 inches
Max Workpiece Weight	54 pounds
Diameter	4.97 inches
Fixture height	3.00 inches
Bolt Circle Diameter	3.800 inches
Material	17-4 Stainless Steel
Mounting	Direct Mount or Zero-Point

RWP-PIC6-DM



Min Workpiece Size (L x W x H)	6.00 x 2.00 x 0.50 inches
Max Workpiece Size (L x W x H)	12.00 x 4.00 x 4.00 inches
Max Workpiece Weight	54 pounds
Dimensions	6.00 x 2.00 x 1.625 inches
Material	4140 PHT Steel
Mounting	Direct Mount to Raptor Risers or Zero-Point

RWP-PIC6-DT



Min Workpiece Size (L x W x H)	6.00 x 2.00 x 0.50 inches
Max Workpiece Size (L x W x H)	12.00 x 4.00 x 4.00 inches
Max Workpiece Weight	54 pounds
Dimensions (L x W x H)	6.00 x 2.00 x 1.625 inches
Material	4140 PHT Steel
Mounting	3/4 inch Dovetail

RWP-PIC9-DM



Min Workpiece Size (L x W x H)	3.50 x 2.00 x 0.50 inches
Max Workpiece Size (L x W x H)	6.50 x 4.00 x 4.00 inches
Max Workpiece Weight	30 pounds
Dimensions (L x W x H)	3.50 x 2.00 x 1.625 inches
Material	4140 PHT Steel
Mounting	Direct Mount



Learn more about our Picatinny products and our complete line of dovetail fixtures by scanning the QR code or visit RaptorWorkholding.com

© 2023 TE-CO Manufacturing. All rights reserved. The Raptor name, product likeness and logo is owned by TE-CO Manufacturing.

